E10 Powerful and connected, for first-class sterilization





E10 Powerful and connected, for first-class sterilization

6 **E10**

8 Euronda Pro System technologies and solutions

- 10 Innovative interface Cycles Maintenance
- 14 Sterilization cycles and testing programs B Cycles

S and N Cycles

18 Load capacity Optional accessories

20 Complete and expandable traceability

E-Memory

23 Control test

24 Water treatment systems

Aquaosmo Aquafilter 1 to 1 Aquadist

28 Technical features

29 Technical data sheet

Euronda Pro System Products, Process, Protection





Euronda Pro System is the protection system developed to guarantee a complete and effective instrument reprocessing protocol that protects the safety of operators, patients and the working environment.

Sterilization is a multi-step process and its success depends on the correct execution of each step, from collection to storage. Thanks to the Euronda Pro System line, an advanced and traceable protocol that increases safety and optimises the practice's resources can be applied simply, efficiently and repeatedly over time.



Sterilization



Premium design

E10 is a gem when it comes to design. The compact shape and the white of the body enhance the colours of the 7" display and light path. Everything is designed to be within easy reach: accessible printer compartment, front door adjustment, simplified door release, removable air filters for one-click cleaning or replacement.

Intuitive interface

The interface has been designed with a simple and intuitive logic. Quickly starting cycles by swiping, the possibility to customise them in a few clicks, and video tutorials guiding the user through small routine maintenance procedures simplify the daily use of the device.

```
Traceable
```

Sterilization data can be saved on USB and transferred to a PC via Ethernet connection or WiFi. The cycle archive is easily accessible and searchable from the menu, with the possibility of generating a convenient summary on PDF with all the information on the cycles performed.

High-performance

Air filters prevent dirt from entering the autoclave, preserving the internal components and their efficiency over time. The state-of-the-art vacuum pump and drying system guarantee high-performance and silent sterilization.



E10 Powerful and connected, for first-class sterilization

Intuitive, traceable and high-performance: E10 enables you to manage your sterilization data in a comprehensive way, thanks to the exceptional digital and paper-based traceability systems. The intuitive interface with 7" colour display and coloured LED next to the handle simplify and speed up day-to-day operations. E10 enables you to select 5 different B cycles and, after entering a password, 1 S and N cycle. In addition to cycles, tests can also be scheduled to optimise uptime. Thanks to the USB and Ethernet connection (both standard), all cycle data can be transferred and conveniently managed on a PC via the free E-Data software, while the WiFi (standard) enables full digital traceability. You can also install 3 different types of optional printers-at any time-to print receipts or thermal labels with data or barcodes. With E10, everything is designed to be within reach: the printer compartment is easily accessible; the air filters can be removed quickly with a simple click for cleaning or replacing, and the operations of the front door adjustment makes operating it easier; and the front door adjustment and release operations are simple and immediate. The control systems and advanced features common to all Euronda Pro System autoclaves guarantee safe processes and results over time: the Inspection System allows easy and frequent cleaning; the Dirt Control System separates clean and dirty water flows, draining the dirt from the hydraulic circuit; the conductivity meter constantly monitors water quality; while the air-water separator optimises pump function.



Classification

Medical Device Class IIb

Dimensions

46 x 45.5 x 61 cm (wxhxd)

Weight

47.5 Kg (18 L) - 50.5 Kg (24 L) (empty machine with tray holder and trays)



Chamber capacity 18 or 24 L

Power supply 230 V | 50/60 Hz

Power consumption 2300 W

Water consumption 0.3 L

Connectivity

Included: Ethernet, USB, WiFi, E-Memory and E-Data software

CE Ref

SSUT\18L2023 SSUT\24L2023

Euronda Pro System technologies and solutions Efficiency and reliability

in a single platform

Euronda Pro System autoclaves are developed on a common platform that guarantees efficiency, reliability, safety and usability on every model in the range.

All autoclaves share the same modular structure, optimised control and management systems, accessories and spare parts.



Modular system

The modular design of the Euronda Pro System autoclaves allows the side panels to be easily removed for ease of maintenance.

Inspection System

The world's first inspection system for autoclaves in full compliance with EN 13060. Inspection System makes tank cleaning quick and easy.

(+)

Conductivity meter

The integrated conductivity sensor constantly monitors the water quality, preventing possible malfunctions due to the use of unsuitable water.

Steam generator

The instant steam generator guarantees excellent performance in terms of speed, safety and sterilization. It improves water consumption by calibrating it according to the load and, in synergy with the heating elements, offers perfect drying.

Air-water separator

The air-water separator is a "lifesaver" for the vacuum pump: it separates flows containing steam, air, dirt, lubricating oils and residues from the instruments to be sterilized from the air, creating ideal operating conditions for the pump and preserving its efficiency.

) Dirt Control System

The dirt management system in the hydraulic circuit allows precise separation of clean and dirty water flows so that the autoclave can continue to work at maximum efficiency.

Smart cooling system

The cooling system is equipped with a probe that allows the most efficient management of the vacuum pump, ensuring longer life and effectiveness.



Innovative interface

The 7" screen of E10 features a visually clear and functional interface that works seamlessly with the minimalist design of the device and is easy, comprehensive and quick when used.

E10 helps optimise workflows in an intuitive way, ensuring maximum freedom during operations.



Fast

The interface of E10 is intuitive and functional thanks to the step-by-step installation guide, information translated into 28 languages, descriptions beneath the settings that guide the user when using the device, and favourite cycles available from the main screen, making selection, customisation and start-up quicker.

Just a click away

The interface of E10 is designed to simplify your workflow by making all the main sections easily accessible in just a few clicks: the navigation menu at the top allows you to access the device's settings at any time or to choose between cycles and tests, which start right away with just a simple swipe.

User-centric

E10 is user-friendly: the notification system reports scheduled cycles and tests and any errors, helping the user with troubleshooting and routine maintenance.

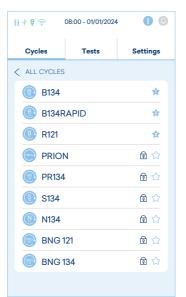
Info Header **Fixed navigation** menu Date, time and all connectivity Access all device info available in the section at information with just a For quick access to cycle the top. simple click. and test start-up and scheduling and device settings. 00 81 4 **9** 📚 08:00 - 01/01/2024 Notifications 08:00 - 01/01/2024 A おせる 🛎 Tests Settings The notification icon Cycles changes colour to report Cycles Tests Settings Vacuum any errors or warnings and to alert you to any maintenance В B134 Helix work required. Bowie&Dick B121 Notifications **B134RAPID** Helix reminder Carry out the Helix test every 7 days Test reminder Cycle homepage 11 Y 9 🐡 08:00 - 01/01/2024 00 All cycles Rapid start-up for your > Cycles Tests Settings favourite cycles, making AUTOCLAVE INFO cycle management quick Cycles guide > Autoclave status > and easy. Maintenance status > 11 77 41 Cycles archive > **User profiles** Maintenance tutorial > 3 user profiles 00 8I ¥ ♥ 察 08:00 - 01/01/2024 AUTOCLAVE SETTINGS (assistant, dentist Cycles Tests Settings and technician) with Autoclave heating > different privileges, < NEW USER 😯 Drying > for totally customised User type 🙆 Water supply > management. 👬 Assistant 🕅 Dentist 🗐 🛱 Technician Validation > Cycles selection > The different types of users differ in Assistant: daily use of the autoclave Dentist: advanced settings (protected cycles, maintenance counters...) Technical: complete management and

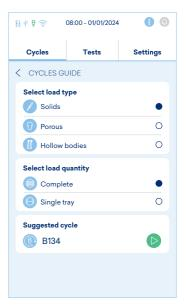
ß

>

Cycles

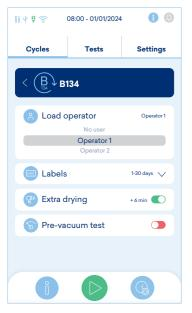
81 4 8 ⊜	08:00 - 01/01/2024	•				
Cycles	Tests	Settings				
\triangleright	B	B134				
B12 B12	1					
B134RAPID						
C All cy	vcles	>				
Cycle	es guide	>				





Quick start-up for cycles and tests

You can begin a cycle or test with a quick swipe of your finger.



Customising cycles

The drying time, number and type of labels and loading and unloading operator can be customised with each cycle.

Favourite cycles on the homepage

You can select your favourite cycles so that they remain available to start straight away from the homepage.

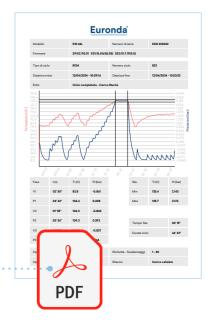
81 4 9 📚	08:00 - 01/01/2024	i (0)
Cycles	Tests	Settings
< CYCLES AF	RCHIVE	
Filters Cycles		^
Cycles	B121	
	B134	
	B134 Rapid	
Date		
31	12	All
All	2	2024 2023
Result		
0 🚹	0 🚹	0
	PDF	ovo

Exportable cycle archive

E10 allows you to generate—in just a few clicks—a PDF with cycle information directly on the display.

Guide to cycles

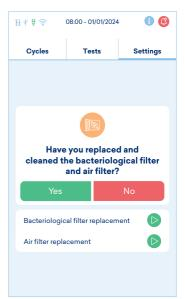
When selecting the load type and quantity, E10 suggests the cycle best suited to each requirement.



Maintenance

∦ ዛ ፱ 奈 08:00 - 01/01/2024	1
Notifications	×
Maintenance required Drain the tanks	>
(B)→ B121	
(R) R134	
All cycles	>
⑦ Cycles guide	>

81 4 8 🍥	08:00 - 01/01/2024	•
Cycles	Tests	Settings
< MAINTENAN	CE STATUS	
Tanks c	leaning	Reset
	95/100	
Filters		Reset
	95/500	
🖲 Door se	al	Reset
	95/500	
Mainter	nance kit Cycles 200/2000	🖻 Reset
01/07/23	Days 184/365	01/07/25



Maintenance notifications

Whenever maintenance work is required, E10 will report this via the notification section.

Maintenance status

The counters show the maintenance status at a glance.

Counter resetting

For carrying out regular maintenance and staying on track at all times.



Video tutorials

To support the user with routine maintenance work.



Changing air filters

Bacteriological filter replacement



Door gasket replacement



Printer installation









Door adjustment





Sterilization cycles and test programs

E10 offers the possibility of performing B, N and S cycles in addition to test programs (Vacuum, Helix, Bowie and Dick). From the menu it is possible to select 3 type B cycles (121°, 134°, 134° Prion) and 2 fast cycles (134° fast, 134° Prion fast), in full compliance with EN 13060. Fast cycles allow sterilization of a small load (1 tray and a 0.6 Kg solid load) 30% faster than standard cycles.

It is also possible to perform N (N134) and S (S134) type cycles, which can be activated by a password.



Cycle programming

E10 allows you to programme the start of the sterilization cycles and tests at the desired time, optimising the workload of the clinic. With this function, the vacuum test can be scheduled before the practice opens, with the flexibility to start an additional test or sterilization cycle if necessary.



Test Reminder

E10 allows a reminder to be set for running test programs at a desired time interval, making it easier to manage the clinic and operate safely at all times.

(+)

Visual feedback

The LEDs in the handle compartment act as a light guide informing you immediately about the stage of the sterilization cycle (blue: running, green: sterile, red: non-sterile, orange: sterile not dry).

B Cycles

	B 134		B 121		
Description	Cycle for bagged and non-bagged solid, porous or hollow material		Cycle for solid or porous, bagged and non-bagged material, particularly suitable for sterilization of plastics, turbines and handpieces		
Chamber capacity	18 L	24 L	18 L	24 L	
Temperature	134°C	134°C	121°C	121°C	
Pressure	2.05 bar	2.05 bar	1.05 bar	1.05 bar	
Sterilization phase duration	4'	4'	20'	20'	
Drying phase duration	15'	15'	15'	15'	
Total duration with standard load*	21'	24'	39'	40'	
Maximum solid load	4.5 Kg / 1.5 Kg	6 Kg / 2 Kg	4.5 Kg / 1.5 Kg	6 Kg / 2 Kg	

S and N Cycles**

Password-activated

	S 134		N 134	
Description	Sterilization of bagged or non-bagged solid products		Sterilization of non-bagged solid products	
Chamber capacity	18 L	24 L	18 L	24 L
Temperature	134°C	134°C	134°C	134°C
Pressure	2.05 bar	2.05 bar	2.05 bar	2.05 bar
Sterilization phase duration	4'	4'	4'	4'
Drying phase duration	1	1	4'	4'
Total duration with standard load*	17'	17'	18'	18'
Maximum solid load	4.5 Kg	6 Kg	4.5 Kg	6 Kg

B 134 prion		B 134 - rapid		B 134 prion - rapid	
Prion cycle for solid, porous or hollow, bagged and non-bagged material		Fast cycle for solid, porous or hollow material, bagged and non-bagged (1 tray)		Fast prion cycle for solid, porous or hollow material, bagged and non-bagged (1 tray)	
18 L	24 L	18 L	24 L	18 L	24 L
134°C	134°C	134°C	134°C	134°C	134°C
2.05 bar	2.05 bar	2.05 bar	2.05 bar	2.05 bar	2.05 bar
18'	18'	3'30"	3'30"	18'	18'
15'	15'	4'	4'	4'	4'
35'	37'	20'	23'	35'	37'
4.5 Kg / 1.5 Kg	6 Kg / 2 Kg	0.6 Kg / 0.2 Kg	0.6 Kg / 0.2 Kg	0.6 Kg / 0.2 Kg	0.6 Kg / 0.2 Kg

* Times are exclusive of the drying phase. The time may vary by +-5%.

** All cycles are available unless specific national legal regulations state otherwise.



Load capacity

For E10, the maximum load of bagged solids is 4.5 Kg for the 18-litre version and 6 Kg for the 24-litre version.

E10 offers up to 4 solutions to optimise the load to be sterilized according to different requirements: the standard tray holder with 5 trays, 2 optional tray holders for the 18-litre version and 3 optional tray holders for the 24-litre version.



Standard tray holder

The square panelled stainless steel tray holders are designed for loading 5 standard aluminium trays. Available in 18 and 24 litre versions. When rotated by 90°, it allows 3 rows of bagged cassettes to be inserted. 5 trays included.

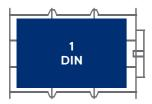


Dimensions

18 L tray holder: 19.5 x 19.5 x 30 cm (wxhxd) 18 L tray: 18.5 x 2 x 28 cm (wxhxd) 24 L tray holder: 19.5 x 19.5 x 40 cm (wxhxd) 24 L tray: 18.5 x 2 x 38 cm (wxhxd)

Suggested configurations

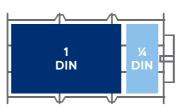
For the 18 L version



1 x 1 DIN cassette x 3 compartments

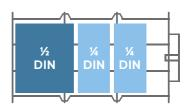
Total cassettes: 3 x 1 DIN Total DIN: 3 DIN Load to be sterilized*: 2 Kg

For the 24 L version



1 x 1 DIN cassette + 1 x ¼ DIN cassette x 3 compartments

Total cassettes: 3 x 1 DIN + 3 x ¼ DIN Total DIN: 3 DIN and ¾ Load to be sterilized*: 3.5 Kg



1 x ½ DIN cassette + 2 x ¼ DIN cassette x 3 compartments

Total cassettes: 3 x ½ DIN + 6 x ¼ DIN Total DIN: 3 DIN Load to be sterilized*: 3.5 Kg

* Recommended and variable load depending on the type and weight of the cassettes used

Optional accessories

For the 18 and 24 L versions



Tray holder for cassettes

The curved steel tray holder allows the insertion of 5 standard aluminium trays or, when rotated 90°, 4×1 DIN and $4 \times \frac{1}{2}$ DIN bagged cassettes for the 24 L version or 4×1 DIN bagged cassettes for the 18 L version. Trays not included.



Dimensions

18 L version: 19.5 x 22.5 x 30 (wxhxd) 24 L version: 19.5 x 22.5 x 40 cm (wxhxd)



Universal support surface

Steel support surface suitable for larger loads. To be installed directly in the boiler, after removal of the supplied tray holder.



Dimensions

18 L version: 19.5 x 5.5 x 25 cm (wxhxd) 24 L versions: 19.5 x 5.5 x 35 cm (wxhxd)

For the 24 L version



Tray holder for sterilization unit

The rounded steel tray holder allows the insertion of 5 standard aluminium trays or, if rotated by 90°, one or more sterilization containers. Trays not included.



Dimensions 19 x 15 x 38 cm (wxhxd)

Complete and integrated traceability

With the E10, the management and archiving of the results of the sterilization process is simplified by means of a digital and paper-based traceability system. All sterilization cycles are saved on USB (standard) and can be transferred to a PC via Ethernet connection or WiFi (both standard). The 2 different types of printers (optional) allow cycles to be printed on labels.



Print Set 1 Internal printer with thermal paper, for accessing paperbased cycle recording, for keeping records.



Print Set 2 Internal printer for adhesive labels, for labelling loads securely with the possibility of printing barcodes as well.



Print Set 3 External printer for adhesive labels, for printing large quantities of adhesive labels, including barcodes.



Digital traceability

Compliant with EN 13060, storage is available either via USB to easily transfer all data from the autoclave to the computer, or via Ethernet or WiFi connection.



Load validation and release

This function allows the user to digitally record the conformity of the sterilization process, both during loading and unloading. Once the operator has checked the integrity and drying of the pouches, the status of the instruments and compliance with the sterilization parameters, the load can then be validated.

Print set options

The expandable traceability system allows 3 different types of printers to be installed, depending on requirements. Print Set 1 and 2 are installed at the front of the autoclave without additional space, while Print Set 3 is placed outside the device.



E-Memory For total traceability in your practice

E-Memory is the software for the complete archiving, management and traceability of all sterilization cycles and data directly on a PC. This application can automatically, semi-automatically or manually capture data from the sterilization process and save it directly to the computer. This data can be easily organised, searched, printed and emailed.

E-Memory also makes it possible to trace and select all information related to the cycles performed by the different devices (thermodisinfector, sealer and autoclave) involved in the sterilization process.

It is easy to consult and manage, and allows you to send selected cycles and data directly to technical support in just a few clicks, and to automatically produce reports and PDF certificates with header, graphic logo and personal data.





Control test

The Euronda Pro System product range includes 3 function tests, designed as a perfect complement to the daily use of the autoclaves. The purpose of these tests is to verify the operational effectiveness of the autoclave in performing type B or S cycles.



Helix test

Control test for Class B autoclaves to assess the steam penetration capacity in hollow loads.



Packaging Pack with 1 cannula and 250 control indicators





Bowie & Dick test

Control test for autoclaves to check steam penetration capacity in porous loads.



Packaging Pack of 10 tests

Prion test

Test for class B autoclaves. Calibrated to temperature, time and pressure parameters considered effective in 134° Prion cycle sterilization (134° x 18 minutes).



Packaging Pack of 200 control indicators

Water treatment systems

The water used to feed the autoclaves within the practice must be treated to ensure proper functioning and prolong the life of the devices.

Euronda Pro System offers a range of water treatment devices to choose from depending on the conductivity value of the water and the number of autoclaves in the practice.

Device	Water conductivity	Number of autoclaves
Aquaosmo*	≤ 800 µS	1 to 4 autoclaves
Aquafilter 1 to 1	≤600 μS	1 autoclave
Aquadist	Any level of conductivity	Any number of autoclaves

*Aquaosmo is equipped as standard with an Aquabox device for connecting the autoclave to the water treatment system. An Aquabox device must be set up for each additional autoclave.

Aquaosmo The advanced osmosis system for multiple autoclaves



Device for the production of osmosis water through a reverse osmosis process, suitable for clinics with high water hardness. The filtering system consisting of a sediment filter and carbon filter, resin and osmotic membrane, guarantees high guality water production, suitable for supplying the autoclaves and all the practice's equipment in compliance with standard EN 13060 (<15 µs/cm). Designed to be connected directly to the autoclave after installation of the Aquabox device, Aquaosmo can supply from 2 to 4 autoclaves at the same time if fitted with a 12-litre capacity external storage tank kit (both accessories are included). Aquaosmo does not require a power supply and can be installed on a worktop or inside a cabinet. Aquaosmo offers excellent filtration performance and reliability with reduced environmental impact, thanks to the use of a single resin with a guaranteed life of 12 months.





Speed

Thanks to the filter system, it can deionise 1 litre of water in 20 minutes.

Multiple autoclaves

It can supply up to 4 autoclaves at the same time thanks to the 12-litre storage tank.

Compatibility

Aquaosmo connects directly to all class B autoclaves thanks to the Aquabox device.

Practical

It does not require a power supply and can be installed on a worktop or inside a cabinet.

Aquafilter 1 to 1 The ideal deionisation system for a single autoclave



Device for the production of deionised water for autoclaves, in accordance with EN 13060 (<15 μ S/cm). Only one Euronda Pro System autoclave can be supplied. It deionises on average 1 litre of water per minute. It can be equipped with automatic shut-off device. It can be placed directly on the worktop or inside a cabinet, as well as mounted to a wall. Included in the initial equipment are two ion exchange resins.



Max 8 bars

High-performance

It allows quick, easy and effective autoclave feeding.



The quick couplings allow direct connection to the autoclave and the water supply.

Aquadist Distilled water ready for every need



Water distiller for obtaining distilled water by boiling and subsequent steam condensation. It distils 0.7 L of water per hour. 4-litre capacity. It fulfils the safety and electromagnetic compatibility (2014/30/EU) and low voltage (2014/35/EU) tests.





Easy to use, it produces ready-touse distilled water in no time.



Its 4-litre capacity makes it useful for covering several sterilization cycles.

Technical features

	18 L	24 L	
Overall dimensions	46 x 45.5 x 61 cm (wxhxd)		
Minimum depth of the support surface	50 cm		
Minimum width of the support surface	46 cm		
Minimum space above the tank	30 cm		
Weight (empty machine with tray holder and tray)	47.5Kg	50.5 Kg	
Weight per support area (full tank and chamber with maximum load)	47.5 Kg + 13 Kg = 60.5 Kg Load on each foot: 15.1 Kg	50.5 Kg + 14.5 Kg = 65 Kg Load on each foot: 16.2 Kg	
Power supply	230 V 50/60 Hz		
Absorption	2300 W 10 A		
Average water consumption per cycle	0.3 L		
Tank capacity (clean water/used water)	4 / 4 litres		
Noise	50 dB		
Accessories included	Standard tray holder and 5 trays, drainage pipes, sponge, tray extraction handle, door adjustment handle, funnel		

Compliance with harmonised standards

- EN 13060
- EN 14971
- EN 61010-1
- EN 61010-2-040
- EN 61326
- EN 13445

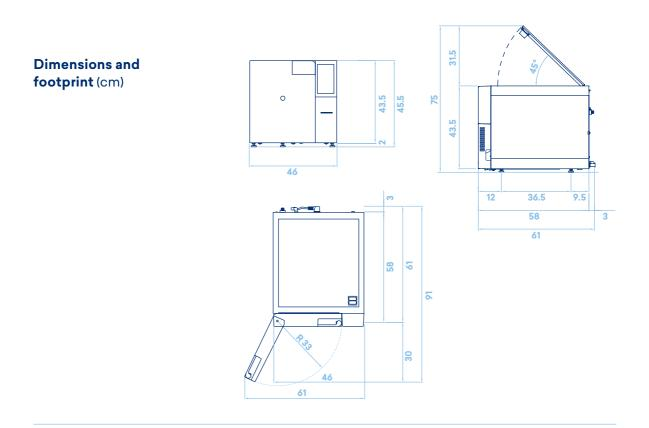
Documentation

- User's manual
- Declaration of room conformity
- Declaration of autoclave conformity
- Warranty certificate
- Installation sheet
- Service booklet

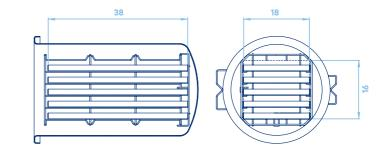
Certifications

- Medical Device Class IIb compliant with Regulation (EU) 2017/745 (MDR)
- Chamber compliant with Directive 2014/68/EU
- Certified company: ISO 9001, ISO 13485, ISO 14001
- Model: SSUT\18L2023 and SSUT\24L2023

Technical data sheet



18 L version chamber size (cm)



24 L version chamber size (cm)

Euronda Spa[®] 2024

This catalogue may not be copied, reproduced or scanned by any means. All rights reserved.

Images, descriptions, technical specifications and features are purely indicative.

While maintaining the basic features of the product, the manufacturer reserves the right to make changes at any time with the sole aim of improvement.

Euronda Spa

Via Chizzalunga 1 36066 Sandrigo Vicenza, Italy t +39 0444 656111 f +39 0444 656199 m info@euronda.com www.euronda.it

Deutschland

Euronda Deutschland Am Landwehrbach 5 48341 Altenberge, Deutschland t +49 2505 9389 0 f +49 2505 9389 29 m info@euronda.de www.euronda.de

France

Euronda France Eurl ZAC les Vallées, Avenue de Bruxelles 60110 Amblainville, France t + 33 (0) 3 44 06 69 70 m info@euronda.fr www.euronda.fr

España

Identyd Calle Músico Antonio Rodríguez de Hita, 12 Bajo 30007 Murcia España t 900102034 m info@euronda.es www.euronda.es

Russia

OOO Euronda Russia 193149 Leningradsakaya obl., Vsevolozhsky r-on, d. Novosaratovka, ul. Pokrovskaya, dom 41. litera B. Russia t + 7 (812) 635 88 94 m info@eurondarussia.com www.eurondarussia.com

<u>Euronda</u>®